# Hijacked Cells!

### Copy Instructions

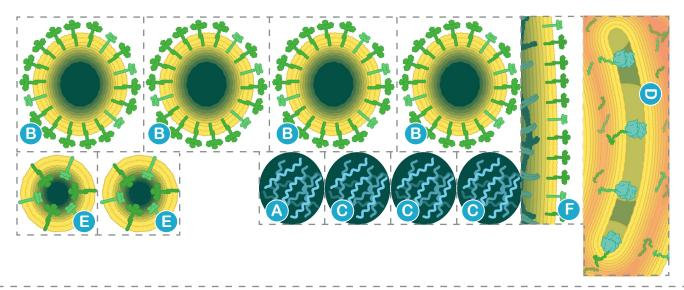
#### Make Single-sided Copies

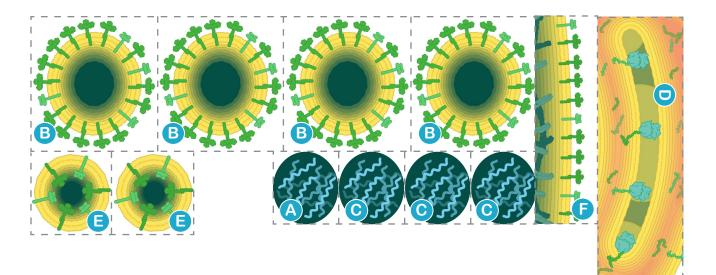
- This document includes cut-outs for 3 pathogen infections. Each pathogen infects a different specialized cell type. Note: *The influenza page has 3 sets of cut-outs*.
- Use the cut-outs along with the Mystery Cell Models.

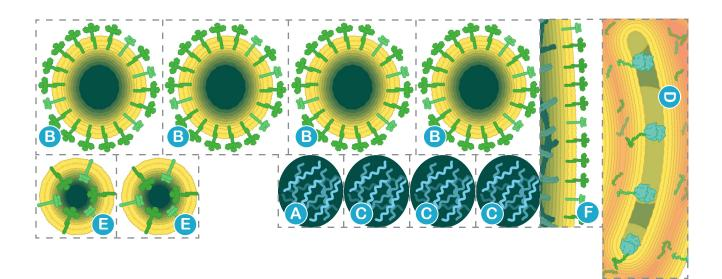
#### Tips

- Print in color and laminate for re-use.
- Print each pathogen's cut-outs on a different color of paper, to make it easier to keep track of the sets of pieces.
- If at all possible, cut out the pieces ahead of time. This will save a ton of class time!

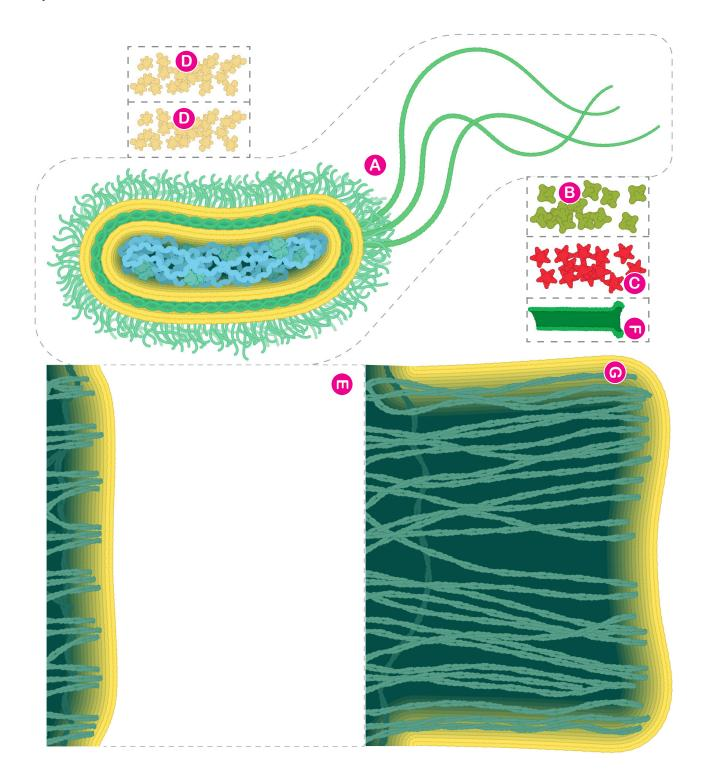
### Hijacked Cells! Influenza Virus Cut-outs







## *Hijacked Cells!* E. coli *Bacteria Cut-outs*



## Hijacked Cells! Tomato Spotted Wilt Virus Cut-outs

